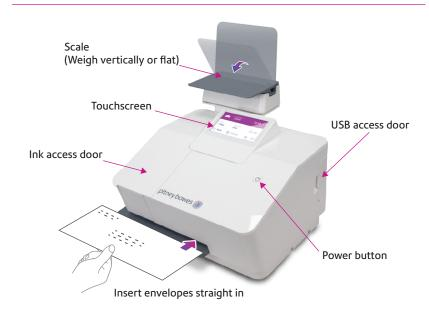
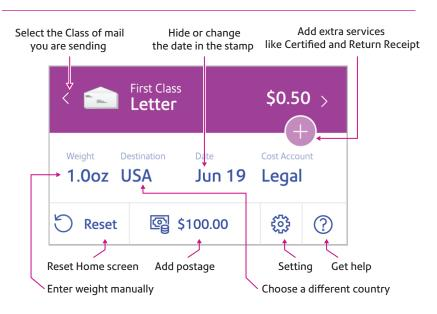


SendPro® Mailstation Ouick Start Guide

Get to know your device



SendPro Mailstation Home screen



Do even more with SendPro Online

Included with your device, you have access to SendPro Online where you can:

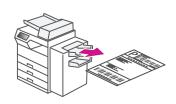
- Print discounted shipping labels with free tracking
- Manage unlimited cost accounts
- View detailed history of your sent items
- Add postage to your device from your computer
- Order supplies like ink and tape strips

Follow these three steps to print discounted shipping labels with free tracking:



1 Log in to SendPro Online on your computer using your PB.com credentials

sendpro.pitneybowes.com



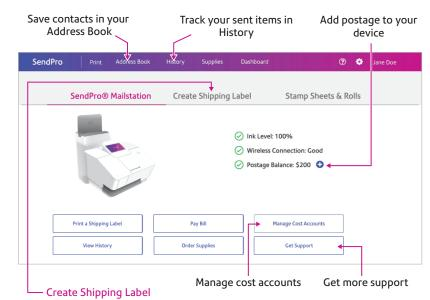
Following the instructions in SendPro Online to generate a shipping label and print from your office printer



(3) Apply the label on the package and post it at a nearby post office



Get to know SendPro Online

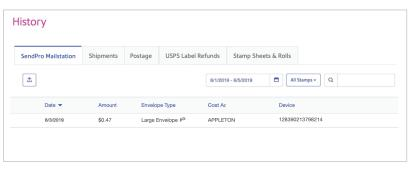


Save up to 40%* on Priority Mail®. Link your UPS® or FedEx® accounts to consolidate sending (multicarrier accounts only).

*Maximum savings on packages weighing 10 lbs being shipped to Zone 4 as of 1/26/2020.

Usage History

View and print your SendPro Mailstation history



AW33131, Rev.B | 10/20